

nmma.org

ECONOMIC SIGNIFICANCE OF RECREATIONAL BOATING IN

FLORIDA

CONGRESSIONAL DISTRICT 26

Number of Recreational Boats*

34,085

Recreational Boating Industry Businesses

332

Total Jobs

4,237

Annual Recreational Boating-Related Spending

\$219.0 MILLION



\$525.5 MILLION

RECREATIONAL BOATS IN FL-26

INCONCENTION IN TELEPORTORIO		
TOTAL BOATS*	> 34,085	
REGISTERED BOATS	34,085	
Power boats	28,916	
PWCs	3,599	
Sailboats	1,251	
Other Boats	319	
HOUSEHOLDS PER BOAT	6.7	







BUSINESSES IN FL-26

TOTAL BUSINESSES

Boat Building

Motor / Engine Mfgr.



332

10

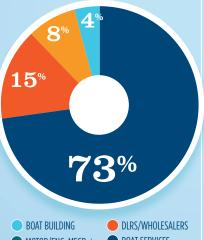


* Total boats are registered boats as reported by states to the USCG.

RECREATIONAL BOATING **CREATES JOBS IN FL-26**

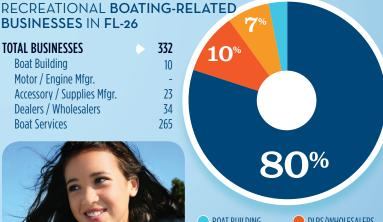
TOTAL BOATING JOBS	1,488
Boat Building	54
Motor / Engine Mfgr.	-
Accessory / Supplies Mfgr.	119
Dealers / Wholesalers	224
Boat Services	1,091





■ BOAT SERVICES MOTOR/ENG. MFGR. † ACC./SUPPLIES MFGR.

Accessory / Supplies Mfgr. 23 Dealers / Wholesalers 34 **Boat Services** 265



3%

BOAT BUILDING MOTOR/ENG. MFGR. † ACC./SUPPLIES MFGR.

DLRS/WHOLESALERS BOAT SERVICES

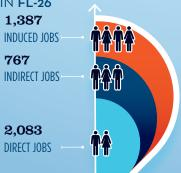
\$13.9 MILLION

\$0.0 MILLION

ESTIMATED JOBS IMPACT OF RECREATIONAL BOATING-RELATED SPENDING IN FL-26

EST. TOTAL JOBS	4,237
EST. TOTAL LABOR INCOME	\$176.3
Est. Direct Income	\$73.2
Est. Indirect Income	\$42.4
Est. Induced Income	\$60.7





RECREATIONAL BOATING **INDUSTRY SALES IN FL-26**

	MILLIONS
Boat Building	\$13.9
Motor / Engine Mfgr.	\$0.0
Accessory / Supplies Mfgr.	\$24.6
TOTAL MFGR. SALES	\$38.5
Dealers / Wholesalers	\$115.3
Boat Services	\$250.5
TOTAL RETAIL & SERVICES SALES	\$365.8
DIDC/MUOLECALEDC	

- BOAT BUILDING
- DLRS/WHOLESALERS
- MOTOR/ENG. MFGR. ACC./SUPPLIES MFGR.
- BOAT SERVICES
- **\$24.6** MILLION **\$115.3** MILLION **\$250.5** MILLION